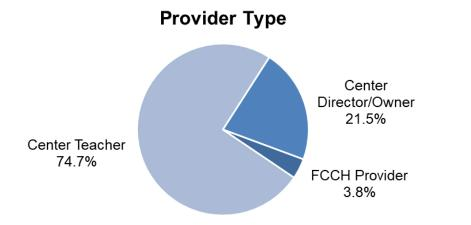


## 2021 T.E.A.C.H. Early Childhood<sup>®</sup> Scholar Evaluation Survey Responses

(1003 participants responded)

### **Demographics of T.E.A.C.H. Scholars**



# Scholars attended classes at:

74% College/University
7% Vocational/Technical School
19% Other

Classes were held:

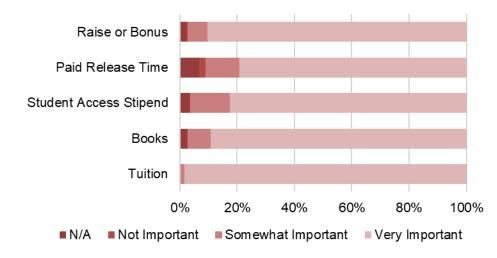
83% Online
4% In a classroom
13% Both

## Regarding their college/training programs, scholars reported:



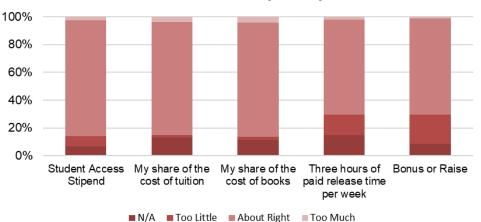
#### Satisfaction with the T.E.A.C.H. program

- 99% graded the T.E.A.C.H. program as excellent (90%) or good (9%)
- 99% would recommend T.E.A.C.H. to other child care workers
- **99%** found the T.E.A.C.H. staff and counselor(s) supportive (94% very, 5% somewhat)
- **95%** found their sponsoring child care center supportive (83% very, 12% somewhat)



#### Importance of scholarship components





#### Amount of scholarship components



