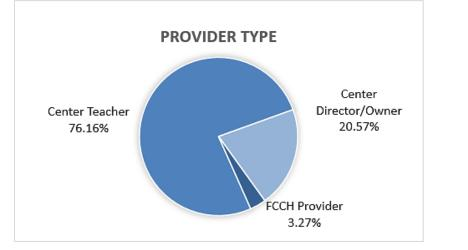
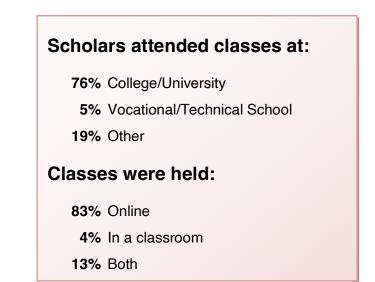


2022 T.E.A.C.H. Early Childhood[®] Scholar Evaluation Survey Responses

(737 participants responded)

Demographics of T.E.A.C.H. Scholars





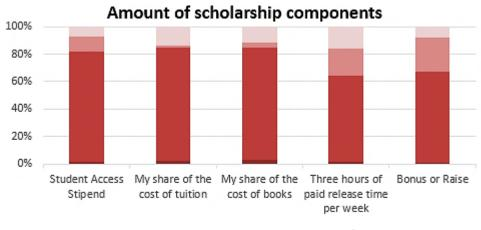
Regarding their college/training programs, scholars reported:



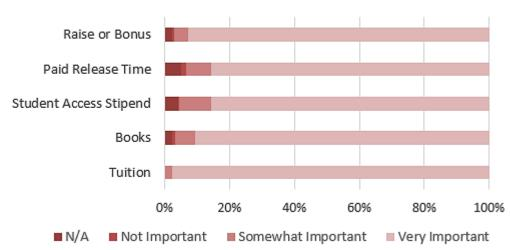
Satisfaction with the T.E.A.C.H. program

99% graded the T.E.A.C.H. program as excellent (90%) or good (9%)

- 99% would recommend T.E.A.C.H. to other child care workers
- **99%** found the T.E.A.C.H. staff and counselor(s) supportive (92% very, 7% somewhat)
- **95%** found their sponsoring child care center supportive (85% very, 11% somewhat)



Too Much About Right Too Little N/A



Importance of scholarship components

Scholars spoke with others about their scholarships

