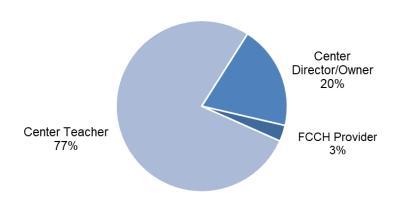


2023 T.E.A.C.H. Early Childhood® Scholar Evaluation Survey Responses

(726 scholars responded)

Demographics of T.E.A.C.H. Scholar Respondent Provider Type



Scholars attended classes at:

72% College/University

6% Vocational/Technical School

22% Other

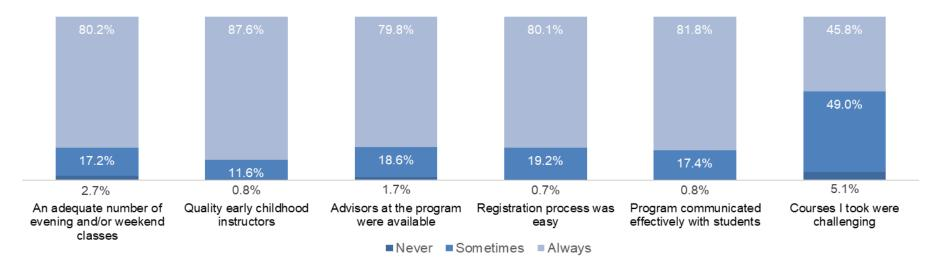
Classes were held:

83% Online

4% In a classroom

13% Both

Regarding their college/training programs, scholars reported:



Satisfaction with the T.E.A.C.H. program

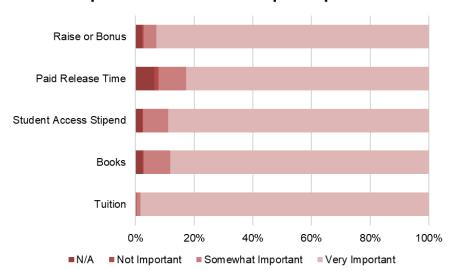
99% graded the T.E.A.C.H. program as excellent (92%) or good (7%)

99% would recommend T.E.A.C.H. to other child care workers

99% found the T.E.A.C.H. staff and counselor(s) supportive (92% very, 7% somewhat)

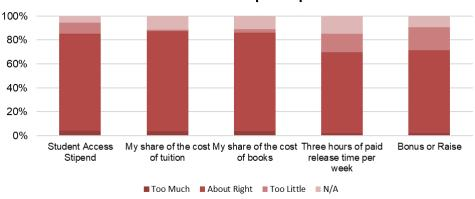
96% found their sponsoring child care center supportive (84% very, 12% somewhat)

Importance of scholarship components





Amount of scholarship components



Scholars spoke with others about their scholarships

